



Table of Contents

Page No.	Particulars
1	Market Commentary
2	Market Summary and Numbers that matter
3	G-Sec Yields, Currency Futures, Dollar Index, Key Commodities Tracker & Index Trend Analysis
4	Nifty Technical
5	Nifty Futures
6	Bank Nifty Futures
7	Nifty Options
8	Disclaimer

MARKET COMMENTARY

Indian equity benchmarks ended in red on Wednesday's trading session. After a negative start, markets remained volatile for the whole day, as India reported 267,174 fresh Covid-19 cases to take total infections past 26.7 million, according to Worldometer. The country also logged a record 4,525 deaths in the last 24 hours. In the first half of the trading session, losses were limited, amid report that Union Finance Ministry, on the recommendation of the Panchayati Raj Ministry, released Rs 8,923.8 crore to 25 states for providing grant to rural local bodies. The spread of COVID-19 pandemic in different parts of the country has recently assumed serious proportions. The vulnerabilities of the rural communities need to be especially addressed.

Negative cues from other Asian markets impacted domestic sentiments. Traders were cautious, as smaller non-banking finance companies (NBFCs) have written to the Reserve Bank requesting liquidity support as they continue to face challenges in raising funds. In a letter addressed to RBI Governor Shaktikanta Das, Finance Industry Development Council (FIDC), a representative body of NBFCs, said the announcements made on May 5 by the central bank have addressed liquidity needs of small microfinance institutions MFIs, but NBFCs have missed out. Key indices added more losses in the second half of the trading session, as sentiments remained negative with a private report that India's second wave of virus cases will hit the economy by prompting consumers to save rather than spend, unlike last year's contraction that was driven mainly by supply disruptions.

On the global front, European markets were trading lower, tracking weakness on Wall Street, as investors grew wary of rising inflationary pressures increasing the odds of an early tightening of monetary policy. Asian markets settled lower on Wednesday, after Japan's gross domestic product contracted an annualized 5.1 percent in the first quarter of 2021. The Cabinet Office said in Tuesday's preliminary report that missed expectations for a decline of 4.6 percent following the downwardly revised 11.6 percent increase in the previous three months (originally 11.7 percent). On a quarterly basis, GDP sank 1.3 percent - again missing expectations for a drop of 1.2 percent following the 2.8 percent increase in the three months prior.



MARKET SUMMARY

Domestic Indices	Close	Points	% Change
SENSEX	49902.64	-290.69	-0.58
NIFTY	15030.15	-88.10	-0.58
MIDCAP	21345.67	113.46	0.53
SMLCAP	22928.97	81.07	0.35
BSEFMC	12963.42	-3.71	-0.03
AUTO	22989.86	-176.49	-0.76
POWER	2785.50	33.98	1.23
REALTY	2502.85	54.28	2.22
BSE IT	26568.22	-3.62	-0.01
BANKEX	38255.23	-273.66	-0.71
OIL GAS	15940.97	29.20	0.18
METAL	19273.11	-162.60	-0.84
INDIA VIX	19.32	0.08	0.42

ADVANCE-DECLINE

Index	Advance	Decline	Unchanged
NSE	1097	860	68
BSE	1767	1301	164

MARKET TURNOVER (₹ in Crs)

Segment	Current	Previous	Net %
BSE CASH	5906	5019	18
NSE CASH	74859	80424	(7)
NSE F&O	4283303	3649247	17

KEY INDICES RATIOS

INDEX	P/E	P/B	Dividend Yield
NIFTY	29.98	4.30	0.98
SENSEX	31.69	3.19	0.85

FII & DII - CAPITAL MARKETS (₹ in Crs)

FII-DII*	Buy	Sell	Net
DII	4723	5576	(853)
FII	7138	7836	(698)

Note: FII & DII Figures are provisional

FII DERIVATIVES (₹ in Crs)

FII	Buy	Sell	Net
Index Futures	3302	3160.06	142
Index Options	415168.22	415467.12	(299)
Stock Futures	11715.79	13141.49	(1426)
Stock Options	19566.29	19650.28	(84)

PUT-CALL RATIO

Index	Current	Previous
NIFTY	1.25	1.40
BANK NIFTY	0.94	1.17

SECURITIES BAN FOR TRADE IN F&O FOR 20-05-2021

CADILAHC
NATIONALUM
SAIL



10-YEAR GOVERNMENT SECURITIES YIELD

Country	Current	Previous	% Chg
INDIA	5.975	5.976	-0.02
USA	1.628	1.642	-0.83

DOLLAR INDEX

Dollar Index	Current	Previous	% Chg
DXY	89.86	89.68	0.13

CURRENCY FUTURES

Expiry	Close	Chg Point	% Chg
27 May-21 USD-INR	73.25	0.07	0.10
27 May-21 EUR-INR	89.37	0.03	0.03
27 May-21 GBP-INR	103.65	-0.17	-0.17
27 May-21 JPY- INR	67.05	-0.08	-0.13

KEY COMMODITIES TRACKER

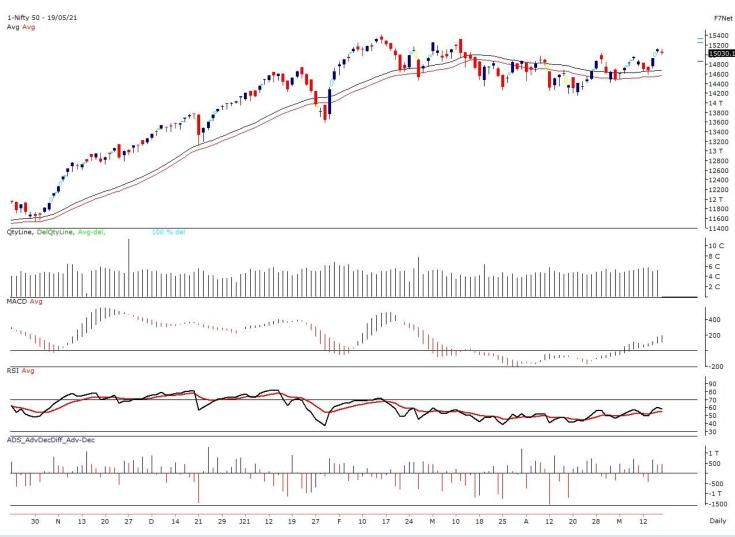
Commodity	Current	Chg Point	% Chg
Gold	1882.50	0.12	0.64
Silver	27.90	-0.25	-0.90
Crude-Oil	62.05	-3.44	-5.25
Brent-Crude	65.52	-3.15	-4.40

INDEX TREND ANALYSIS

INDEX	CLOSE	S2	S1	PIVOT	R1	R2	DAILY	WEEKLY	MONTHLY
NIFTY	15030	14933	14982	15057	15106	15182	Buy	Neutral	Buy
SENSEX	49903	49557	49730	50004	50177	50452	Buy	Neutral	Buy
NIFTY FUTURES	15049	14958	15003	15081	15126	15203	Buy	Neutral	Buy
BANK NIFTY	33685	33400	33543	33751	33894	34102	Buy	Neutral	Buy
CNX IT	25983	25645	25814	26038	26207	26431	Neutral	Neutral	Buy
CNX MIDCAP	25233	25065	25149	25262	25346	25460	Buy	Buy	Buy
CNX SMALLCAP	9052	8992	9022	9043	9074	9095	Buy	Buy	Buy
INDIA VIX	19.32	16.37	17.84	18.71	20.18	21.05	Sell	Sell	Neutral



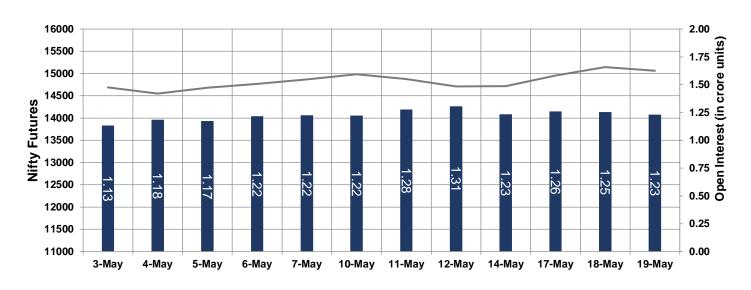
NIFTY TECHNICAL & INDICES LEVEL

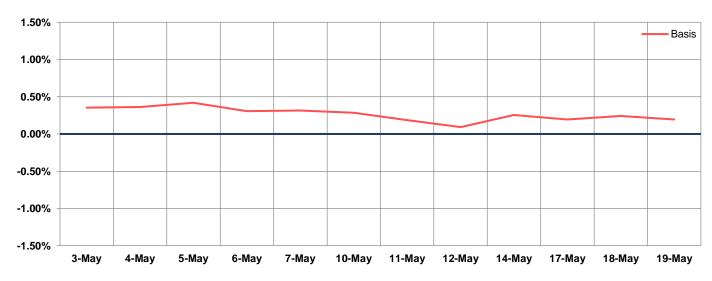


➤ Nifty Cash prices have settled at **15030.15** down by 0.52 percent from the previous close. On the upper side it has resistance of **15140** and **15235** levels, while lower side it has support of **14920** and **14880** levels. Intraday traders should be cautious and take position accordingly.



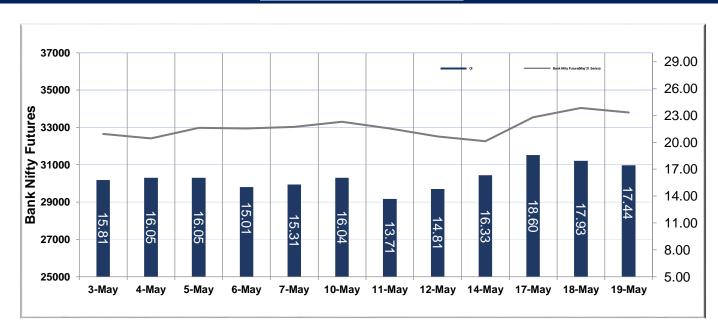
NIFTY FUTURES

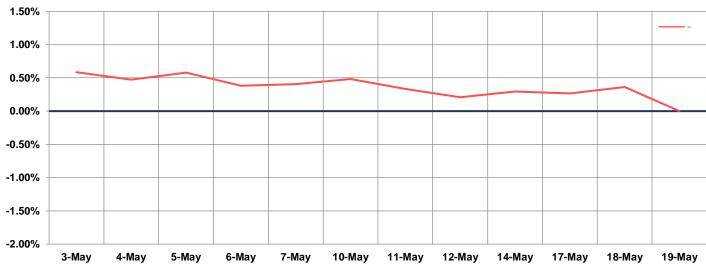






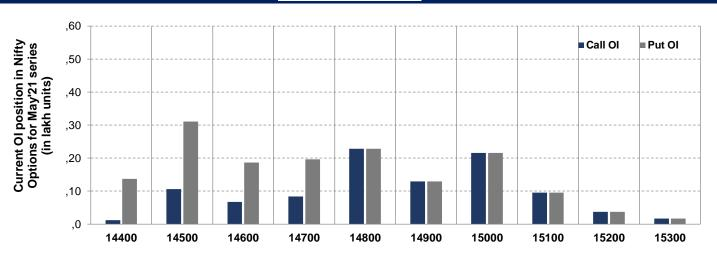
BANK NIFTY FUTURES

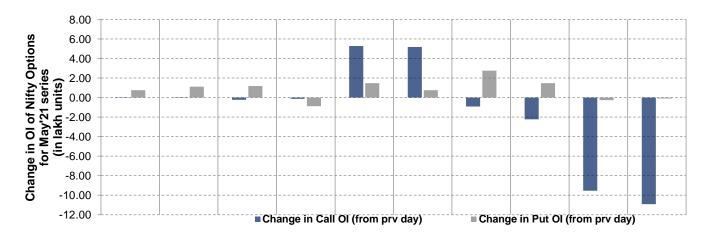






NIFTY OPTIONS





- Among Nifty calls 14,800 SP from the May month expiry was the most active call with an addition of 0.53 million in open interests.
- ➤ Among Nifty puts 14,500 SP from the May month expiry was the most active put with an addition of 0.11 million in open interests.
- > The maximum OI outstanding for Calls was at 14,800 SP (2.30mn) and that for Puts was at 14,500 SP (3.11mn)



Disclaimer:

The Information provided by SMS or in newsletter or in any document has been prepared by Shah Investor's Home Ltd (SIHL). The Information provided by SMS or in newsletter does not constitute an offer or solicitation for the purchase or sale of any financial instrument or as an official confirmation of any transaction. The information contained herein is from publicly available data or other sources believed to be reliable, but we do not represent that it is accurate or complete and it should not be relied on as such. SIHL or any of its affiliates/ group companies shall not be in any way responsible for any loss or damage that may arise to any person from any error in the information contained in this report or SMS. This Information provided by SMS, reports or in newsletter is provided for assistance only and is not intended to be and must not alone be taken as the basis for an investment decision. The user assumes the entire risk of any use made of this information. Each recipient of this Information provided by SMS, report or in newsletter should make such investigation as it deems necessary to arrive at an independent evaluation of an investment in the securities of companies referred to in this information provided by SMS, report or in newsletter (including the merits and risks involved), and should consult his own advisors to determine the merits and risks of such investment. The investment discussed or views expressed may not be suitable for all investors. This information is strictly confidential and is being furnished to you solely for your information.

The information should not be reproduced or redistributed or passed on directly or indirectly in any form to any other person or published, copied, in whole or in part, for any purpose. The information provided by report or SMS is not directed or intended for distribution to, or use by, any person or entity who is a citizen or resident of or located in any locality, state, country or other jurisdiction, where such distribution, publication, availability or use would be contrary to law, regulation or which would subject SIHL and affiliates/ group companies to any registration or licensing requirements within such jurisdiction. The distribution of this Information provided by SMS or in newsletter in certain jurisdictions may be restricted by law, and persons in whose possession this Information provided by SMS or in newsletter comes, should inform themselves about and observe, any such restrictions. The information provided by SMS, report or in newsletter is as of the date of the issue date of report or the date on which SMS provided and there can be no assurance that future results or events will be consistent with this information. This information is subject to change without any prior notice. SIHL reserves the right to make modifications and alterations to this statement as may be required from time to time. However, SIHL is under no obligation to update or keep the information current.

Nevertheless, SIHL is committed to providing independent and transparent recommendation to its client and would be happy to provide any information in response to specific client queries. Neither SIHL nor any of its affiliates, group companies, directors, employees, agents or representatives shall be liable for any damages whether direct, indirect, special or consequential including lost revenue or lost profits that may arise from or in connection with the use of the information. Past performance is not necessarily a guide to future performance. The disclosures of interest statements incorporated in the Information provided by SMS, report or in newsletter are provided solely to enhance the transparency and should not be treated as endorsement of the views expressed in the report. The analyst for this report certifies that all of the views expressed in this report accurately reflect his or her personal views about the subject company or companies and its or their securities, and no part of his or her compensation was, is or will be, directly or indirectly related to specific recommendations or views expressed in this report.

About Us:

Shah Investor's Home Ltd (SIHL) is an ISO 9001:2015 Certified financial Services Company established in 1994 at Ahmadabad, Gujarat. Customer satisfaction is guaranteed through our diversified product portfolio, professional management and customer first attitude. SIHL was the first broking house in Gujarat with membership in National Securities Depository Ltd (NSDL) and was the first broking name providing services in NSE F&O in Ahmedabad. Today, SIHL ranks among the top most players in Gujarat in retail stock broking area with 45 branches, 350 franchisee across India and providing service to more than 1,25,000 clients.